# REVIEW TOPIC POSTERS

1<sup>st</sup> Semester + Chapter 8

(trying to balance out review days/topics that's why we are including Chapter 8 © )

### What can we remember

???

#### 1<sup>ST</sup> SEMESTER CHAPTERS + CHAPTER 8

<b>Bench #I</b> Chapter I	Basics and Atomic Structure	<b>Bench #5</b> Chapter 5	Bonding and Structure
Bench #2	Nuclear	Bench #6	Reactions
Chapter 2	Chemistry	Chapter 6	
Bench #3 Chapter 3	Electrons	<b>Bench #7</b> Chapter 7	Stoichiometry
Bench #4	Periodic	Bench #8	Chemical
Chapter 4	Table	Chapter 8	Compositions

# WHAT GOES ON MY POSTER?

- At the top
- Write big!
- See the example on white board




# WHAT GOES ON MY POSTER?

- Just do two topics!
- Not fact/example/etc

- Topic
- Topic

YOU ARE NOW ON YOUR 2<sup>ND</sup> POSTER




# ADD TWO MORE TOPICS!

- Just add two more!
- Not fact/example/etc

- Topic
- Topic
- Topic
- Topic

YOU ARE NOW ON YOUR 3RD POSTER




# ADD TWO MORE TOPICS!

- Just add two more!
- Not fact/example/etc

- Topic
- Topic
- Topic
- Topic
- Topic
- Topic

YOU ARE NOW ON YOUR 4<sup>TH</sup> POSTER




### CHOICE!

- Add more topics if it makes sense for the chapter
- Start adding facts/details/examples

- Topic details

YOU ARE NOW ON YOUR 5<sup>TH</sup> POSTER




### CHOICE!

- Add more topics if it makes sense for the chapter
- Start adding facts/details/examples

- Topic details

YOU ARE NOW ON YOUR 6<sup>TH</sup> POSTER




### CHOICE!

- Add more topics if it makes sense for the chapter
- Start adding facts/details/examples

- Topic details

YOU ARE NOW ON YOUR 7<sup>TH</sup> POSTER




### FIX STUFF!

 Go through what is on the poster and fix anything that is wrong, add to things that are incomplete, etc.

- Topic <del>– details</del> fixed detail
- Topic details
- Topic details fixed detail
- Topic details

YOU ARE NOW ON YOUR 8<sup>TH</sup> POSTER



### FIX STUFF!

 Go through what is on the poster and fix anything that is wrong, add to things that are incomplete, etc.

- Topic <del>– details</del> fixed detail
- Topic details
- Topic details fixed detail
- Topic details

Chapter #I
Basics and
Atomic Structure

Chapter #2
Nuclear
Chemistry

**Chapter #3 Electrons** 

GALLERY WALK

TAKE POSTERS INTO HALLWAY! RECORD INFO ON YOUR POSTER REVIEW WORKSHEET

### HOMEWORK

FIND ONE "EXEMPLAR" PRACTICE
PROBLEM FROM YOUR HOMEWORK
PACKETS FOR EACH BIG TOPIC IN
EACH CHAPTER

 You do not need to solve the problems, just identify them!